



SCHOTTKY BARRIER DIODES

FEATURES

- ♦High reliability
- ♦Small mold type
- **♦**Super low IR
- Lead free in comply with EU RoHS 2011/65/EU directives

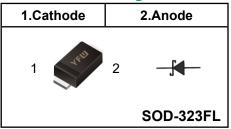
MECHANICAL DATA

♦Case: SOD-323FL

♦Terminals: Solderable per MIL-STD-750, Method 2026

♦Approx. Weight: 4.5mg /0.00016oz

Pinning



Marking Code		
RB578VAM100	4	

Maximum Ratings And Electrical Characteristics

Ratings at 25 ° ambient temperature unless otherwise specified.

Parameter	Symbols	RB578AM100	Units
Peak Repetitive Reverse Voltage	V _{RRM}	100	V
DC Reverse Voltage	V _R	100	V
Maximum Average Forward Current at Ta=25°C	lo	0.7	Α
Peak Forward Surge Current, 8.3ms Single Half Sine-wave Superimposed On Rated Load (JEDEC method)	Ігѕм	25	Α
Maximum Instantaneous Forward Voltage	VF	0.85 @ IF=0.7A	V
Maximum DC Reverse Current at Rated DC Blocking Voltage	I R	0.2 @V _R =100V	uA
Storage and Operating Junction Temperature Range	Tj, Tstg	-55 ~ + 125	°C



Fig.1 Forward Current Derating Curve

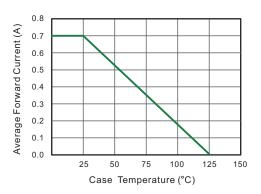


Fig.2 Typical Reverse Characteristics

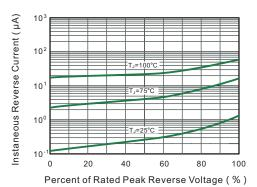


Fig.3 Typical Forward Characteristic

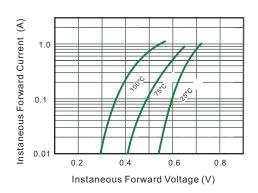


Fig.4 Typical Junction Capacitance

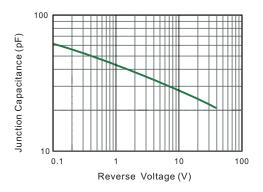
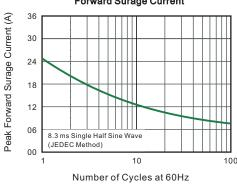


Fig.5 Maximum Non-Repetitive Peak Forward Surage Current



www.yfwdiode.com

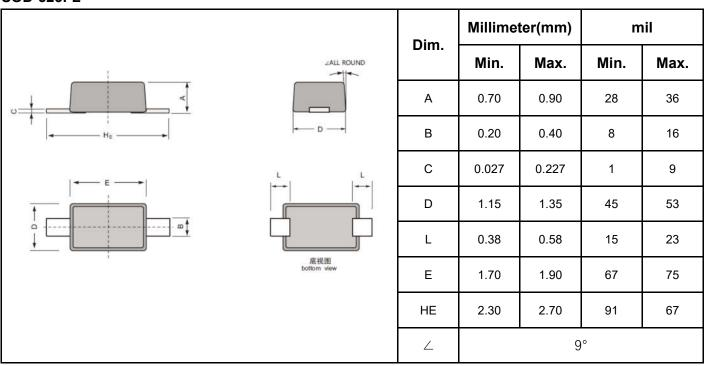


Ordering information

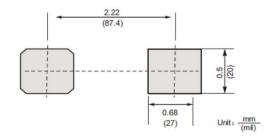
Package	Packing Description	Packing Quantity
SOD-323FL	Tape/Reel,7"reel	3000PCS/Reel 120000PCS/Carton

Package Dimensions

SOD-323FL



The recommended mounting pad size





Disclaimer

The information presented in this document is for reference only. GuangDong Youfeng Microelectronics Co.,Ltd. reserves the right to make changes without notice for the specification of the products displayed herein to improve reliability, function or design or otherwise. The product listed herein is designed to be used with ordinary electronic equipment or devices, and not designed to be used with equipment or devices which require high level of reliability and the malfunction of with would directly endanger human life (such as medical instruments, transportation equipment, aerospace machinery, nuclear-reactor controllers, fuel controllers and other safety devices),YFW or anyone on its behalf, assumes no responsibility or liability for any damages resulting from such improper use of sale. This publication supersedes & replaces all information previously supplied. For additional information, please visit our website https://www.yfwdiode.com, or consult YFW sales office for further assistance.